Summer Heat Protection

Environmentally friendly building materials from renewable sources

eathy living

Heat out, Healthy Living in.

How STEICO insulations can help you enjoy hot summer days inside, without the need for additional ventilation or air- conditioning.

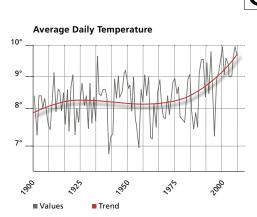




Summer Heat Protection

Healthy Living under Extreme Conditions

As nice as the summer is: we all feel uncomfortable at tropical internal temperatures. STEICO insulations ensure that on hot days the internal climate of your home remains comfortable – without expensive air-conditioning.



ur Climate is changing, that is certain. The number of so called "tropical days" with temperatures over 30°C, have quadrupled in the past 2 decades. It's understandable therefore, that new builds and renovations are increasingly including for summer heat protection. After all, who wants to live in Sauna like temperatures? With specialist construction and informed material choice it is possible to create a healthy and comfortable indoor climate – in a totally natural way.

An important starting point should be to address the fabric of the building, namely the Walls and Roofs. This is where STEICO insulations can make sure that the heat stays out – especially in Attic Rooms.

On a global scale more energy is used keeping buildings cool than there is used on heating them. The solution can be so simple. With natural wood fibre insulations from STEICO you can save on an expensive air-conditioning unit as well as saving on heating costs in the winter.



SUITABLE ALL YEAR ROUND

STEICO Insulations save Energy and Heating costs in winter. The same Insulations prevent overheating in summer. Noise is also absorbed effectively.

cm²

THERMAL DIFFUSIVITY: THE KEY TO SUMMER HEAT PROTECTION

The correct choice of insulation is vital to the effectiveness of a particular construction. Essential for effective summer heat protection are insulations which show a very slow temperature transfer time, or put another way, as low as possible Thermal Diffusivity. As well as offering high thermal insulation, these are materials that offer a low thermal conductivity as well as a high density and high specific heat capacity. Denser materials such as Steel for example, are poor insulators as they have a high thermal conductivity. STEICO insulations have an ideal ratio of low thermal conductivity and a combination of high density and high specific heat capacity and high specific heat capacity.

Thermal Diffusivity a = $\frac{\text{Thermal Conductivity }\lambda}{\text{Density }\rho \times \text{Specific Heat Capacity c}}$

Density pix specific fred capacity c				
Material	Density [kg/m³]	Thermal Conductivity [W/(m*K)]	Specific Heat Capacity J/(kg * K)]	Thermal Dif- fusivity a cm²/h
Spruce, Pine, Fir	600	0.130	2500	3
STEICOuniversal sarking and sheathing board	270	0.051	2100	3
STEICOprotect external thermal insulation	250	0.051	2100	3
STEICOspecial renovation boards	250	0.049	2100	3
STEICO <i>therm</i> rigid insulation	160	0.041	2100	4
STEICO <i>flex</i> flexible insulation from wood	45	0.039	2100	15
STEICO <i>canaflex</i> flexible insulation from hemp	40	0.040	1700	21
Brickwork	1800	0.800	1000	16
Reinforced concrete	2200	1.400	1050	22
Polystyrene	40	0.040	1380	26
Polyurethane foam	30	0.030	1380	26
Glaswool	30	0.035	800	52
Steel	7800	58	600	446
Aluminium	2700	200	921	2895

Attic rooms are particularly susceptible to increased temperatures in the summer months. This is due, not only to unsuitable insulations, but often to a low Thermal Storage Capacity of the building structure. In simple terms: Most constructions cannot resist the influx of heat during the summer months. The heat has a more or less unhindered path into the building.

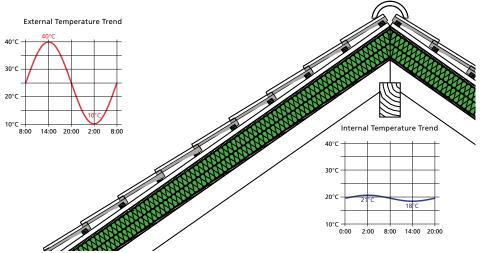
The solution is to utilise building materials with a high Thermal Storage Capacity – such as STEICO insulations. In the hot midday and early afternoon hours they absorb the heat and act as a "buffer" delaying the heats progress. If this heat is stored and released over a specific time frame it can become a positive heat influx in the cooler evening temperatures.

There are also additional measures that can improve Summer Heat Protection: shuttering of window areas or a different air circulation method can make a difference. Together with the high thermal storage capacity of STEICO insulations even Attic Rooms can have a healthy and comfortable climate.

The Facts explained

Example of a roof construction with an Amplitude Dampening of 10 and a Phaseshift of 12 hrs.

AMPLITUDE DAMPENING AND PHASE SHIFTING



Amplitude Dampening and Phase shifting are as vital for summer heat protection as the U value is for Thermal insulation in winter. Amplitude Dampening shows the strength with which the temperature penetration is reduced. The Phase Shift shows, by how many hours, the penetration of the maximum temperature is delayed.

Amplitude Dampening (1/TAV) is based on the relationship of fluctuations between the external and internal temperatures. For example if the outside temperature fluctuates between 10 and 40 °C and the inside temperature fluctuates between 18 and 21 °C then the external change is 30K (Kelvin) and the internal change is 3K. The relationship of Amplitude Dampening in this instance is therefore 10 (=30K/3K). In other words the temperature fluctuation through the fabric of the building has been dampened from the external to internal side by a factor of 10.

Phase shifting is the time span between the highest external temperature and the highest internal temperature. In the above example this is the 12 hours between 14:00 hrs and 02:00 hrs. The aim of summer heat protection is to delay the heat transfer through the fabric of the building so that the high midday temperatures only reach the internal side when it is already cooler outside and hence reduce the need for additional artificial heating during those periods. In ideal circumstances a phase shift value of 10 hrs should try to be achieved. A portion of the stored thermal energy of the building fabric is then automatically transferred to the external side. This ensures that the internal temperature fluctuations are much less than those on the external side.

Roof Construction Comparisons Roof 1 with Mineral Fibre Insulation



- U=0,17 W/m²*K
- 1/TAV=6
- Phase shift = 7 hrs

Roof 2 with Wood Fibre Insulation STEICO*flex*



- U=0,18 W/m²*K
- 1/TAV = 12
- Phase shift = 11 hrs

FeltMineral Fibre

Tiles

Tile Batten

Counter Batten

- 200 mm • Vapour Barrier
- Mineral Fibre 40 mm
- Plasterboard
 12 mm
- Tiles
- Tile BattenCounter batten
- Felt
- STEICO*flex* 200 mm
- Vapour Barrier
 STEICO*flex*
- 40 mm
- Plasterboard
 12 mm

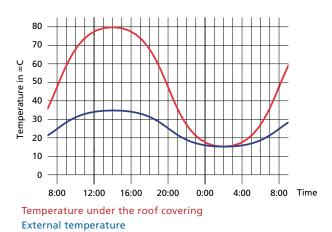
It is particularly important to consider Amplitude Dampening and Phase Shift in roof areas. The ratio of external surface to room volume is very high, so Attic Rooms have a high area for potential temperature transfer.

The areas directly under the roof coverings can get very hot in summer (up to 80 °C) and this leads to increased heat in the rooms below. As many roof constructions have a very low thermal storage mass, they are particularly suitable for the installation of natural insulations from STEICO.

With the exception of the roof cladding and the internal plasterboard the thermal mass of the roof construction is entirely reliant on the insulation. It is therefore vital for Amplitude Dampening and Phase Shift that insulation with a low thermal diffusivity is utilised. Ideally an Amplitude Dampening value of 10 (TAV 10%) and a minimum Phase Shift value of 10hrs is what should be achieved. With an external temperature of 35°C and a possible temperature under the roof covering of 80°C, it is important to ensure that the influence this temperature has on the internal climate is delayed through Amplitude Dampening and Phase Shifting.

In these hot summer conditions you can get very different results using various insulation materials. If you compare 2 roofs, which both have a U value of 0.18 W/(m²*K), utilising mineral wool with a thermal conductivity of 0.035 and a density 20 kg/m³ you achieve an Amplitude Dampening of 6 and a Phase Shift of 6.8 hrs. This results in an internal temperature under the roof of 29 °C at 20:00 hrs. This is considered far too hot for comfortable sleeping conditions. The external temperature at this time is also 29 °C so there is no rest bite if you try to cool the room by opening the windows.

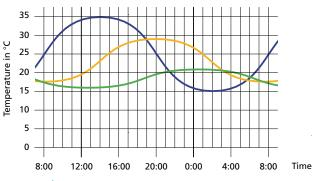
If you swap the mineral fibre for STEICOflex wood fibre insulation the situation changes dramatically. The insulations have the same thermal conductivity but a density of 50 kg/m³ which increases the thermal storage mass by 5 times, due to its improved thermal storage capacity. In this scenario the Amplitude Dampening rises to 12 and the Phase Shift to 11:00 hrs. This results in an internal temperature of only 21 °C at 01:00 hrs. If this is still too uncomfortable then opening the windows will cool the building as the external temperature at that time is only 15°C.



Daily temperature profile

With an external temperature fluctuation between $35 \,^{\circ}$ C at 14:00 hrs and $15 \,^{\circ}$ C at 02:00 hrs the temperature under the roof covering can reach 80 $^{\circ}$ C, reducing to a minimum of $15 \,^{\circ}$ C at night.

Daily Temperature profile with various insulations

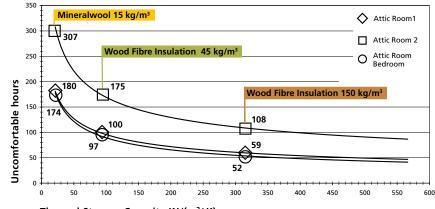


External Temperature Internal room temperature with mineral wool Internal room temperature with wood fibre insulation

With STEICO wood fibre insulations the highs and lows of temperature fluctuations are reduced, resulting in a comfortable and healthy internal climate all day long.

The Facts don't lie: STEICO works

That temperature behaves this way and has a direct influence on the comfort and health of internal climates is apparent in the research of Professor Hauser, one of the founding fathers of German energy efficiency. Using the example of a one bedroom house we are able to reduce the "uncomfortable hours" by swapping the mineral wool for Wood Fibre insulation by almost 50%. To put it simply, one sweats a lot less. With the use of Wood Fibre sheathing boards with a density of 150 kg/m³ the "uncomfortable hours" compared to mineral wool insulations can be reduced by 60 or even 75%. The climate sensitive nature of STEICO wood fibre insulations ensure an efficient and cost effective solution both in winter and summer and help to maintain a comfortable and healthy environment.



Thermal Storage Capacity KJ/(m³*K)

The higher the Thermal Storage Capacity of an insulating material the better the results. "Uncomfortable hours" – the time in which we feel uncomfortable on account of the heat. STEICO wood fibre insulations provide an excellent solution.

The results speak for themselves:

Heat Protection in Hindsight

What is, hopefully, taken as state of the art in new builds, is often difficult to incorporate in renovations. But, this is also an area that STEICO offers an excellent solution.

ROOF RENOVATION FROM OUTSIDE



The ideal solution when the internal room finishes cannot be disturbed.

After the removal of the roof coverings, the rafter voids can be filled with a flexible insulation like STEICOf/ex or STEICOcanaflex. To maximize the efficiency of the construction a rigid insulation such as STEICOspecial can then be fixed on top, directly to the rafters. This board is hydrophobic and therefore offers 3 additional types of protection : additional rain protection, Air Tightness, and Insulation.

ROOF RENOVATION FROM INSIDE



With this solution the weather tightness of the structure is not affected and there is no need for scaffolding.

Once the internal finishes are removed the rafter voids can be filled with STEICO*flex* or STEICO*canaflex*. To maximize the insulation the rafters can then be cross battened and additional insulation can be incorporated. This void area can then also be utilized for additional services such as electric cables.

WALL RENOVATION



A long lasting external wall renovation with many benefits – including summer heat protection as an added bonus.

The main advantage over traditional polystyrene cladding systems: Thermal Storage Capacity actively assists the build up of algae on external surfaces. Using this system, building elevations cool down much slower during the night, so air moisture is much less likely to settle as condensation on the surface, thereby removing the habitat of algae. On timber or brick slip elevations our rigid insultions such as STEICOuniversal or STEICOspecial can be used in combination with STEICIflex or STEICOcanaflex.

Example:

With 160 mm STEICO*flex* and 60 mm STEICO*special*:

U value = 0.20 W/m²*K Phase shift: 14,4 hrs Example: With a total of 160 mm STEICOf/ex :

U value = 0.24 W/m²*K Phase shift: 9,8 hrs Example:

With 100 mm STEICO*flex* and 60 mm STEICO*protect*:

U = 0.24 W/m²*K Phase shift: 22,0 hrs

More information on construction details is available on our website at www.steico.co.uk

We spend approx. 80 % of our lives in enclosed rooms. But are we always aware what we are surrounding ourselves with? STEICO has set itself the target of developing building products which consider the needs of both man and nature. Our products are therefore produced using sustainable natural materials. They help reduce energy use and add considerably to a natural healthy internal climate.

STEICO products carry the natureplus™ seal of approval, which is a sign of High Quality, Healthy and Functional Building products. natureplus[™] ensures that products are produced from sustainable raw materials, use minimum energy and have low emissions during their manufacture, and also help fix CO₂. FSC [®] certification also ensures a traceable and fully sustainable usage of raw materials. All this helps make STEICO the number one choice for sustainable building solutions.

Natural Insulation and Construction systems for new builds and renovations - Roof, Ceiling, Wall and Floor



Renewable raw materials without harmful additives



Weather tight and breathable



CE

Light and easy to handle



Excellent Fire Protection





sound protection





Strong quality

Excellent

protection

Excellent

summer

heat



property worth Environmentally

friendly and

recyclable

Energy Saving

and increased

Operating site ertified according to ISO 9001:2008



Compatible insulation and structural building systems







Your STEICO Dealer





STEICO UK Ltd. | 4 Kinsbourne Court, Luton Road, Harpenden Herts AL5 3 BL Tel.: 01582 461 717 | Fax : 01582 765 141 | Email: info-uk@steico.com